NAV update as of 31 July 2020*

Year to date performance (estimate) Cumulative net return (estimate)

Monthly net return (estimate) Latest NAV in USD (estimate)

Annualised net return (estimate)

Correlation to MSCI World index

Share price as of 31 July 2020

Net asset value (USD million)

Correlation to JPM Global Bond index

Year to date price return in CHF (SIX)

Annualised standard deviation

Sharpe ratio¹⁾

Price in CHF (SIX)

Other information

Degree of investment

USD/CHF exchange rate

Monthly report – July 2020

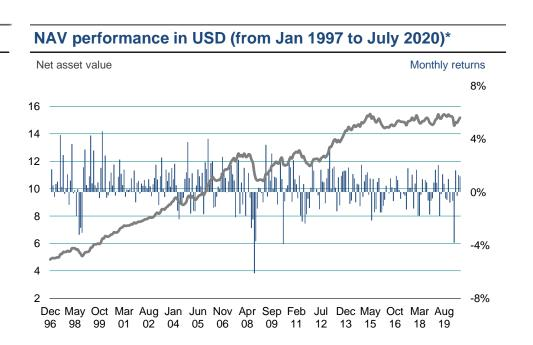
	Equities and credit regained momentum during most of July, as equity
I	volatility fell below June's level. Additional economic support measures
	and research progress for a vaccine outweighed the rising COVID-19
	cases in the US and a number of flare-ups in other regions. Rates
	declined across the globe while the US Dollar depreciated against major
	currencies. Commodities picked up during the month, as the
	unprecedented monetary stimuli bring back inflationary expectations.

The portfolio ended the month in positive territory with almost every manager being profitable. The largest contribution came from Long/Short Equity, with all but one manager posting good results across geographies and trading styles. Within Relative Value, we saw the highest dispersion with best results from a convertible bond arbitrage manager in the US. Within systematic strategies both Trend-Following and Quant Equity strategies posted solid returns. Event Driven was positive in aggregate and added to the overall portfolio results.

All annualised and cumulative statistics are for the period commencing Jan 1997.

¹⁾ A risk free rate of 3.5% is used for calculation purposes.





have been rebased to reflect underlying fund investments only.

Monthly net returns (%), NAV in USD (from January 1997 to July 2020)*

,		()/		`	,	,	,								
	Jan	Feb	Mar	Apr	Мау	Jun	Jul	Aug	Sep	Oct	Nov	Dec	YTD	MSCI World	JPM GBI
2020	0.00	-0.65	-3.82	1.64	-0.27	1.28	1.20						-0.72	-1.32	<u> </u>
2019	0.72	1.68	0.70	2.03	-1.80	-0.15	1.34	0.64	-0.49	-0.59	0.92	-0.71	4.30	29.16	7.64
2018	1.69	-1.76	-1.79	-0.20	0.96	0.05	0.90	0.75	-0.64	-1.69	-0.66	-0.46	-2.88	-6.07	2.49
2017	0.15	-0.50	0.00	-0.15	-0.25	-1.32	1.79	0.30	0.35	1.30	-1.24	0.60	1.05	19.79	2.24
2016	-1.51	-1.02	-0.57	0.47	0.00	-0.10	1.04	0.36	-0.66	0.31	1.23	0.91	0.40	10.04	3.69
2015	0.81	1.31	1.49	-0.20	1.03	-2.14	0.99	-1.52	-1.30	0.76	1.05	-1.54	0.66	2.57	1.35
2014	0.05	1.84	-0.88	-0.63	1.37	1.04	-0.77	0.62	0.51	-1.07	2.07	-0.35	3.85	10.31	8.48
2013	3.15	0.23	1.78	1.92	0.33	-1.44	1.12	-1.00	1.23	1.55	1.63	1.61	12.72	29.39	-0.35
2012	2.18	1.63	0.00	0.25	-0.25	-1.30	1.69	0.80	0.73	-0.85	1.04	1.75	7.88	16.48	4.20
2011	0.96	0.59	-0.47	1.25	-1.76	-2.21	0.61	-2.37	-1.68	-0.51	-1.21	0.32	-6.36	-4.93	6.17
2010	-0.94	0.00	2.41	0.99	-3.92	-0.70	0.26	0.51	2.42	1.86	-0.73	2.40	4.45	11.03	4.24
2009	0.29	-0.08	-0.77	1.35	3.57	-0.34	1.70	0.87	2.91	0.26	1.15	1.08	12.56	27.09	0.72
2008	-0.93	1.83	-1.79	-0.02	1.43	-0.43	-2.70	-2.07	-6.12	-3.70	-1.24	0.32	-14.61	-38.06	9.42
2007	1.07	-0.01	0.82	1.98	2.03	1.34	0.87	-1.89	2.25	2.43	-1.63	0.73	10.34	6.13	5.99
2006	4.01	0.92	2.20	2.30	-1.19	-1.10	-0.35	0.42	0.25	1.44	2.67	1.66	13.91	17.47	3.09
2005	-1.62	1.42	-1.43	-1.45	0.50	1.71	1.20	0.43	1.46	-1.68	2.25	1.73	4.49	16.65	4.97
2004	0.96	2.13	0.51	-1.41	-2.05	-0.88	-0.97	-0.42	1.00	1.49	3.78	1.06	5.17	11.52	4.88
2003	2.06	0.95	-0.97	1.19	2.60	0.27	-0.38	1.71	0.83	1.47	0.41	1.82	12.57	25.04	2.09
2002	0.85	-0.10	0.65	0.48	0.91	0.46	0.29	0.96	0.43	-0.31	0.59	1.06	6.44	-24.38	8.40
2001	1.38	0.54	1.70	-0.35	0.20	0.16	0.25	1.04	0.05	1.62	-0.76	0.71	6.71	-13.69	6.15
2000	0.19	2.75	-0.42	-0.23	0.82	1.47	0.49	2.07	-0.26	0.04	1.16	2.45	10.98	-8.17	10.80
1999	0.53	0.31	1.20	4.27	0.66	3.13	0.51	0.30	0.72	-0.45	1.84	4.59	18.93	30.96	0.68
1998	-0.96	0.87	3.63	-0.08	0.15	-1.80	0.22	-3.22	-2.69	-3.06	1.88	3.21	-2.11	22.68	11.45
1997	1.72	0.51	-0.37	0.61	0.77	0.10	4.30	0.41	2.79	-0.12	0.28	1.34	12.95	24.78	10.84

1.20%

15.18 -0.72%

214.10% 4.97%

5.08%

0.29

0.52

-0.08

13.10

76.54

100%

0.9132

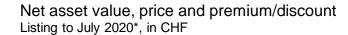
-6.43%

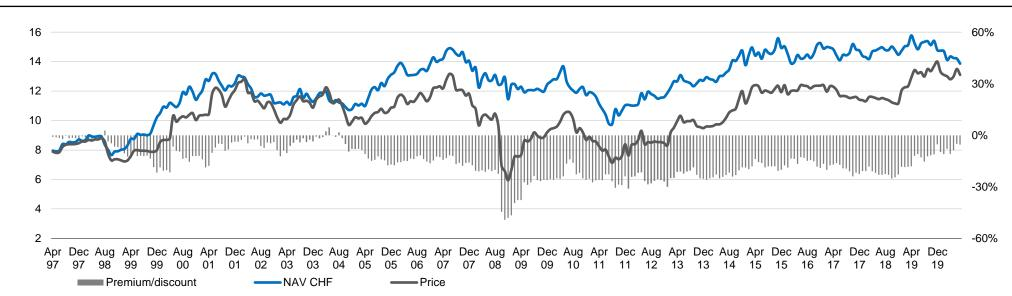
Before September 1999, CAI (Overseas) Ltd. pro-formance numbers are used (real numbers adjusted for currency hedging, net of management fee and performance fee but gross of cost on CAI AG level)

Source: LGT CP / Bloomberg

Please see disclaimer on the last page of this document.

castle ALTERNATIVE INVEST





Key facts

Investment manager LGT Capital Partners (Ireland) Limited **Investment adviser** LGT Capital Partners Limited **Administrators** LGT Bank AG in Liechtenstein BNP Paribas Fund Administration Services (Ireland) Ltd. Auditor and reporting accountants PricewaterhouseCoopers Swiss legal counsel Niederer Kraft & Frey Fees 1.5% management fee and 10% performance fee Market quote Quoted and traded daily in CHF on SIX Listing dates SIX: CHF: 10 April 1997 **ISIN/Valor** CH0005092751/509275

Bloomberg

CHF: CASN SW (SIX)

Board of directors

Tim Steel (Chairman) Dr. Konrad Baechinger (Deputy Chairman) Reto Koller Dr. André Lagger Kevin Mathews

Addresses

Castle Alternative Invest AG Schuetzenstrasse 6, CH-8808 Pfaeffikon SZ, Switzerland LGT Capital Partners (Ireland) Limited Third floor 30 Herbert Street, Dublin 2, Ireland LGT Capital Partners Ltd Schuetzenstrasse 6, CH-8808 Pfaeffikon SZ, Switzerland LGT Capital Partners (UK) Ltd 1 St. James's Market, London SW1Y 4AH, United Kingdom

Company structure

Castle Alternative Invest AG ("the Company") is a joint stock corporation established for an indefinite period in the Canton of Schwyz, Switzerland, by deed dated 24 July 1996. The Company was registered in the Commercial Register of the Canton of Schwyz on 30 July 1996. The Company's shares have been listed in Swiss Francs on the SIX Swiss Exchange since 10 April 1997 and in US Dollars from 21 January 2002 until 15 September 2017. On 5 June 2009, they were also listed in US Dollars on the London Stock Exchange. This listing was subsequently cancelled effective 3 March 2014. Since 30 August 2019, the issued share capital of the Company has consisted of 6.297.099 registered shares with a par value of CHF 5. At the Annual General Meeting on 15 May 2019, it was decided, to reduce the share capital from CHF 5.00 to CHF 0.05 per share to CHF 312,854.95 by means of a nominal value reduction. The repayment or distribution of the nominal value was completed on 18 November 2019.

The total number of shares in issue (excluding shares bought back but not cancelled yet) amount to 5,043,659 shares.

Swiss Security Number: 509.275

For further information, please contact

Pia Skogstrom, Investor Relations, tel. +44 (0) 207 529 0971 email: lgt.cai@lgt.com

Disclaimer

* The NAV of the latest month alone is an estimate. The final NAV will be communicated separately once determined. Please note the above NAV estimate is after estimated costs and fees. This valuation, which has been prepared in good faith by the **Company's** Administrator and Investment Adviser, is for information purposes only and is based on the unaudited estimated valuations supplied to the **Company's** Investment Adviser by investee funds, their managers, investment advisers or administrators. When finally determined, the actual month end Net Asset Value may therefore be materially different from this estimated value. Accordingly, no reliance should be placed on such estimated Net Asset Value and it should only be taken as an indicative guide.

This document is for the intended recipient only and may not be passed on or disclosed to any other person. This document is solely for information purposes and does not constitute an offer to sell or an invitation to invest. The information and any opinions contained in this document have been obtained from or are based on sources which are believed to be reliable, but their accuracy cannot be guaranteed. No responsibility can be accepted for any consequential loss from this information. Prospective investors must not rely on this document when considering making an investment.

Performance numbers shown are records of past performance and cannot be relied on as a guide to future performance.